
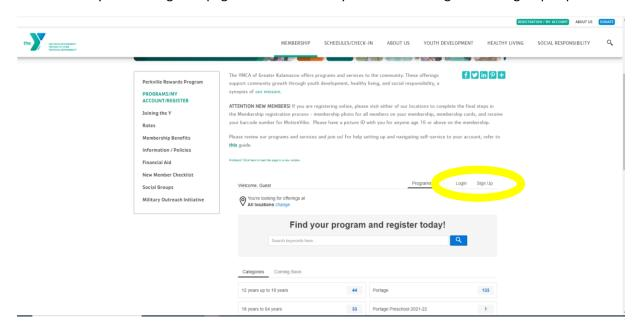
How to register for Summer Camp

Go to www.kzooymca.org. Click on the Registration/My Account button.

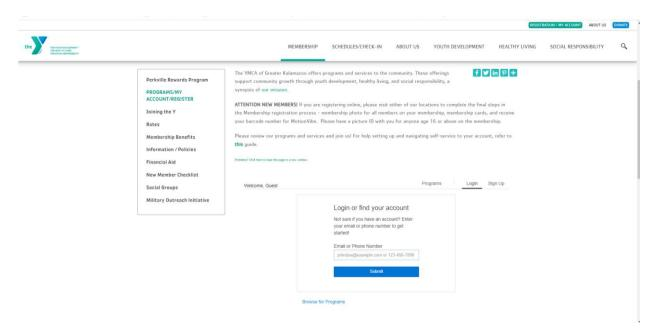


News & Events

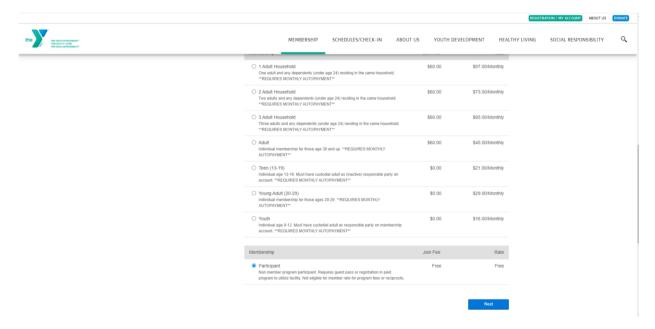
This will take you the Programs page. Scroll down and you will see a "Login" and "Sign Up" option



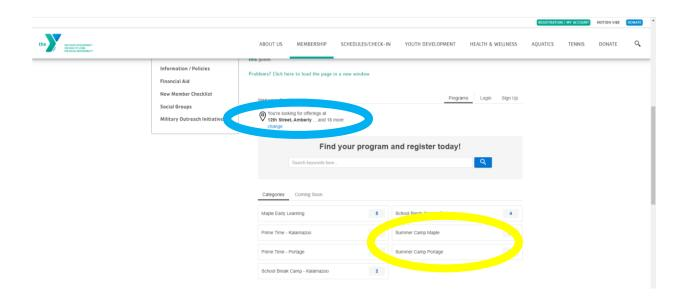
If you have ever signed up for a Y program online before (swim lesson, basketball class, Prime Time etc.) you should already have an online account. Click the "Login" option to look up your account. Please try any email or phone number you may have on file to prevent creating a duplicate account.



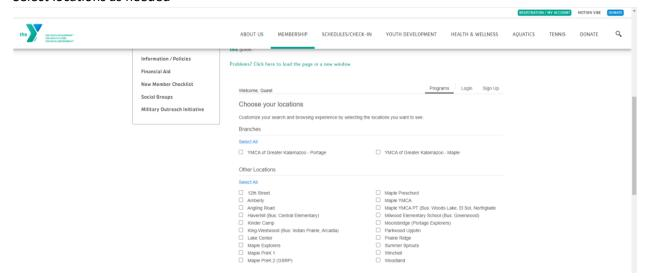
If you are new to the Y, you'll need to do the "Sign Up" option. You are able to sign up for a membership at this point, if you choose to. Your child MUST be an active member to receive the member rate for summer camp. If you don't want to start a membership scroll to the bottom and select the "Participant" option and click next to set up your non-member account.



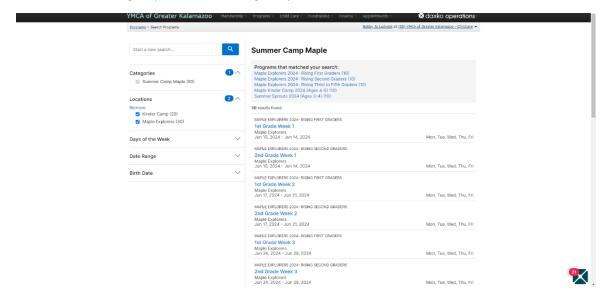
Once you have access to your account, go back to the Programs screen and select either Summer Camp Maple OST, Summer Camp Portage OST, or Summer Camp Early Learning. If those options don't appear at first, check what locations you have selected (blue circle)



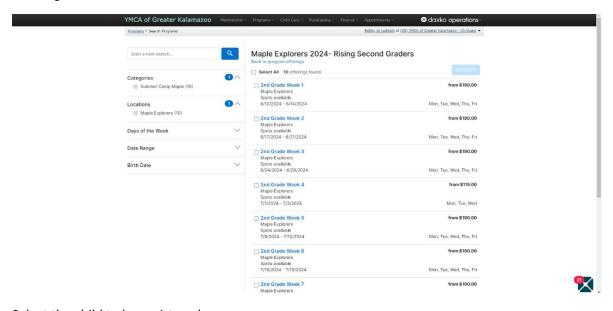
Select locations as needed



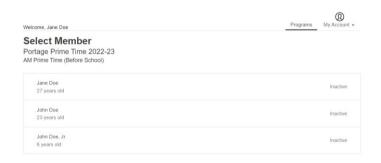
Once you select the camp you need, you will see the different age groups offered at the top of the page. Please choose the group based on the age of your child.



Click on the group and you will be taken to this screen. Select the weeks you need and then click the blue register button.



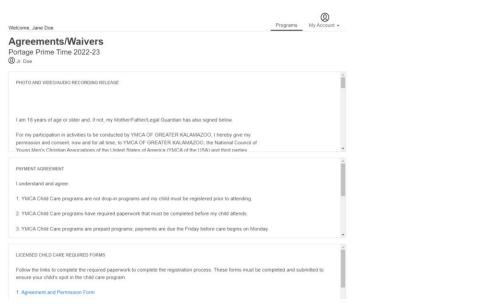
Select the child to be registered.



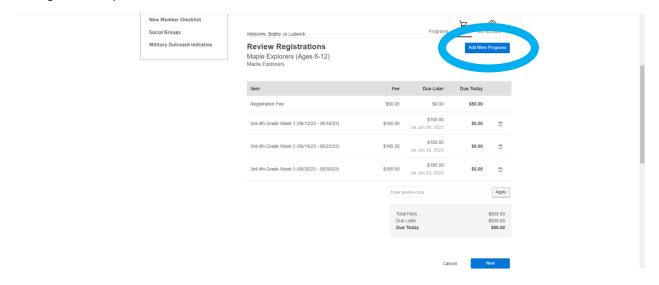
Answer all questions then select Next.

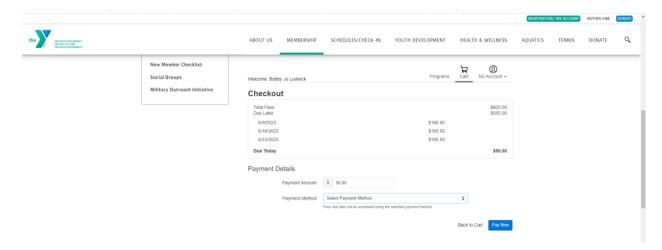
Questionnaire title Please complete this questionnaire. This information helps us to provide the best possible care for your child.
Primary Parent/Caregiver Email *
Secondary Parent/Caregiver Email
Child's Grade Fall 2023 * 1st
Has your child passed the YMCA swim test? * Ves No
Does your child have any allergies or special situations? "If so, please let. No

Review all agreements and waivers. Please download all required forms before continuing. You will be asked to electronically sign.



Review Registrations: If you are only registering one child select Next at the bottom. If you need to register another child select Add More Programs (blue) and follow the steps again. No payments will be charged at this point.

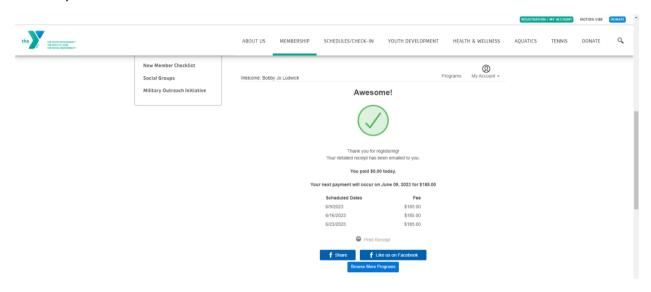




The \$50 non-refundable registration fee is due at the time of registration. Camp payments will be scheduled on the due dates (Friday before each week).

Families who receive discounts (YMCA financial assistance, state assistance, etc.), will have those adjusted after registration. (You cannot do it yourself, the child care office has to manually adjust).

Press Pay Now.



The green check marks means you registered or added your child to the waitlist successfully.